


Region:		Trentino		Archetype code:						
Building category: Te		Temporary	residential l	RES_TEMP_						
Period of construction: 1941-1950				_	50_F_TN					
Climatic zone: F				Number	of records:	40				
<b>Description</b> (the codes associated with wa		alls and slabs	refer to the stru			-	Data s	ources:		
External walls: no data available Roof slabs: no data available				EPC databases (100%)						
	Data		Symbol	Unit of measure	Mean value	Standard deviation	Q1 (first quartile)	Median value	Q3 (third quartile)	
	Number of floors		nf	-	-	-	-	-	-	
	Gross height		Hg	m	-	-	-	-	-	
	Footprint area		A <sub>footprint</sub>	m²	-	-	-	-	-	
	Heated gross floor area		A <sub>H;g</sub>	m²	-	-	-	-	-	
ТВУ	Heated net floor area		A <sub>H;n</sub>	m²	1002	792	509	756	1247	
BUILDING GEOMETRY	Heated gross volume		V <sub>H;g</sub>	m <sup>3</sup>	-	-	_	-		
	Heated net volume		V <sub>H;n</sub>	m <sup>3</sup>	3749	2844	1960	3186	4776	
	Compactness ratio		$A_{\rm env}/V_{\rm H;g}$	m <sup>-1</sup>	0.51	0.16	0.39	0.47	0.60	
	WWR – North orientation		WWR <sub>N</sub>	-	-	-	-	-	-	
	WWR – South orientation		WWRs	-	-	-	-	-	-	
	WWR – East ori	WWR – East orientation		-	-	-	-	-	-	
	WWR – West orientation		WWRw	-	-	-	-	-	-	
	Window to useful floor area ratio		A <sub>wi</sub> /A <sub>use</sub>	-	-	-	-	-	-	
	Roof type					-				
	U-value of the roof		U <sub>fl;up</sub>	W/(m²·K)	-	-	-	-	-	
	External walls t	уре		-		-			-	
DPE	U-value of the v	wall	U <sub>wl</sub>	W/(m²⋅K)	-	-	-	-	-	
ENVELOPE	Slab on ground	floor type		-		-				
	U-value of the floor		U <sub>fl;lw</sub>	W/(m²⋅K)	-	-	-	-	-	
	Windows type			-		-				
	U-value of the windows		Uw	W/(m²⋅K)	-	-	-	-	-	
	Shading system type					-				
_	Occupancy density *		Oc	person/m <sup>2</sup>	UNI EN 16798-1					
NOI.	Lighting power density *		WL	W/m <sup>2</sup>	UNI EN 16798-1					
GAINS and VENTILATIO	Equipment power density *		WA	W/m <sup>2</sup>	//m <sup>2</sup> UNI EN 16798-1					
NEN G	Type of ventilation		Natural: 100%							
	Air exchange rate *		n	h-1	0.3	-	0.3	0.3	0.3	
	Heating system type		Unknown: 60%; Centralized: 33%; Autonomous: 7%							
	Heating generator		Boiler (unknown type): 78%; Unknown: 20%; Heat exchanger of district heating/cooling: 2%							
THERMAL SYSTEMS	Daily operating time of the heating system *		t <sub>H</sub> h No limitation							
	Energy carrier		Gas oil: 45%; Natural gas: 34%; Solid biomass: 9%; LPG: 6%; District heating: 3%; Electricity from I wind turbines, hydraulic turbines: 3%							
	Heating emission sub- system		- Unknown: 100%							
	Cooling system type		ļ,							
	Daily operating time of the cooling system *		t <sub>c</sub> h No limitation							
F	Cooling emissionsystem	ing emission sub- em		-						
	DHW system ty	pe	Unknown: 44%; Centralized – coupled with heating: 25%; Autonomous – coupled with heating: 18%; District heating: 8%; Autonomous - detached from heating: 5%						_	
	DHW generator Natural gas boiler: 68%; Unknown: 21%; Electric Heat Pump: 6%; Electric boiler: 5%								r: 5%	
	* These values were	e not available in	the considered	sources, and are t	hus derived fron	n UNI EN Standar	ds			



The data can be used for analysis, modeling, and research purposes, as long as it remains unaltered in its original form. Users are free to publish results based on the data, provided they credit the original source. Temporary residential buildings – 1931/1940 – Zone F – Trentino





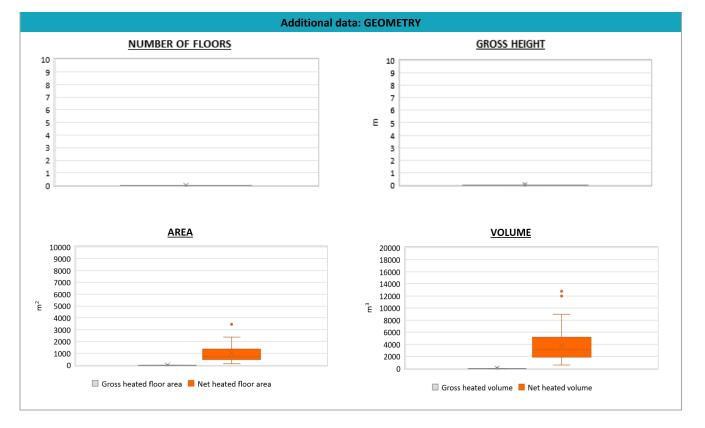
€ (1)

The data can be used for analysis, modeling, and research purposes, as long as it remains unaltered in its original form. Users are free to publish results based on the data, provided they credit the original source. Temporary residential buildings – 1931/1940 – Zone F – Trentino



Region:	Archetype code: RES_TEMP_		
Building category:			
Period of construction: 1941-1950			1941-1950_F_TN
Climatic zone:	F	Number of records: 40	

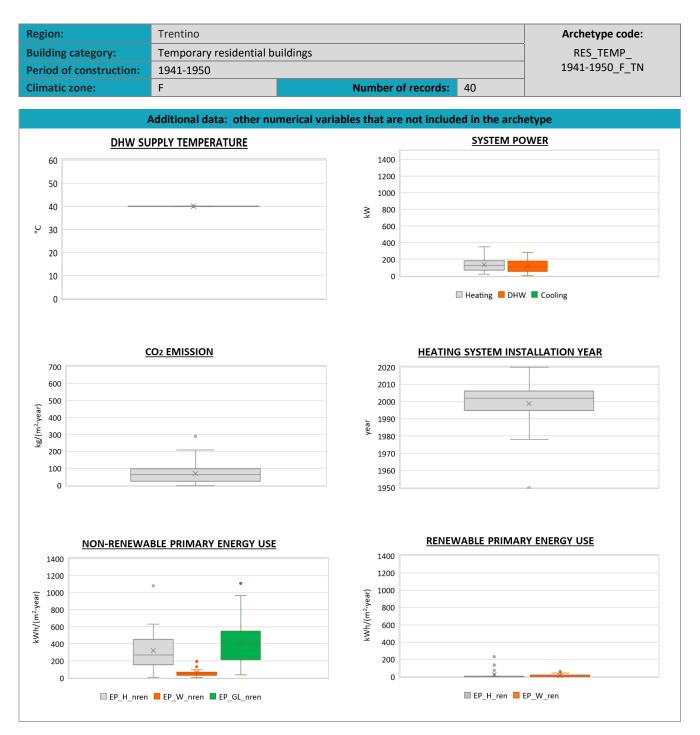
ADDITIONAL DATA								
	Data	Symbol	Unit of measure	Mean value	Standard deviation	Q1 (first quartile)	Median value	Q3 (third quartile)
THERMAL SYSTEMS	Heating efficiency or COP	η <sub>H;gen</sub> or COP <sub>H;gen</sub>	-	This value has to be retrieved from suitable datasheets				
	Total heating power *	P <sub>H;gen</sub>	kW	134	81	70	128	188
	Cooling efficiency or EER	or <i>EER</i> $\begin{array}{c c} \eta_{C;gen} \text{ or} \\ ER_{C;gen} \end{array}$ - This value has to be retrieved from suitable datasheets						asheets
	Total cooling power *	P <sub>C;gen</sub>	kW	-	-	-	-	-
	Temperature of DHW	$\vartheta_{W}$	°C	40	-	40	40	40
	DHW system power *	P <sub>W;gen</sub>	kW	117	79	50	105	186





The data can be used for analysis, modeling, and research purposes, as long as it remains unaltered in its original form. Users are free to publish results based on the data, provided they credit the original source. Temporary residential buildings – 1931/1940 – Zone F – Trentino







The data can be used for analysis, modeling, and research purposes, as long as it remains unaltered in its original form. Users are free to publish results based on the data, provided they credit the original source. Temporary residential buildings – 1931/1940 – Zone F – Trentino